



ARIZA at ELMINA
Double Storey Link Homes | 20'x 88'





### Where wellness is at the very centre of who we are.

At Elmina, Sime Darby Property's newest township development, wellness is at the very heart of how we live. It is a haven of mental, spiritual and physical wellness. Designed to promote a healthier, more balanced lifestyle and a better quality of life, Elmina promises green open spaces and welcoming parks; a community hub and facilities for everyone, young and old, to enjoy, and homes with a warmth and charm that you love coming back to.

### I want to spend my leisure time with my family, in my community.

Life at Elmina is of a higher quality. The combination of the built environment and the natural environment provides a stimulating and appealing setting for a healthier and more stimulating way of life. From relaxing at home to joining your neighbours for a community picnic; visiting the integrated design centre showcasing innovation and sustainability to enjoying the healthy food outlets and meditative practices in the peaceful parks and gardens, Elmina provides both vibrancy and tranquility.







### Never far away.

Elmina is never far away. An extensive highway network is conveniently connected to the Guthrie Corridor Expressway leading you easily to where you need to be. The dedicated Elmina interchange will provide quick and hassle-free access to and from the township's main access road, and the proposed DASH Highway will take you straight to the Penchala Link.





### A safe investment in so many ways.

As part of the new growth corridor along the Guthrie Corridor Expressway, Elmina provides a high potential return on investment. Safety and security features embedded into the environmental design provide added peace of mind, letting you focus on what really matters. Combined with the holistic approach to wellness tangible in all aspects of life in Elmina, Sime Darby Property have created a haven for your family now, and for future generations.



### **ELMINA** 8 elements of wellness.

Never before has a whole township been dedicated to the pursuit of a healthy, balanced lifestyle. Sime Darby Property's 5,000-acre township reveals a holistic approach to wellness defining eight elements tangible in all aspects of life in Elmina.

## SOCIAL WELLNESS

Elmina is designed to maximise your ability to interact with people around you. From the urban planning design, to the community focused facilities and service, it provides a support system to foster meaningful relationships by creating a support system that includes family members, old friends and new friends. Harmony and interaction, with others and the environment, is key to wellness.

## ENVIRONMENTAL WELLNESS

Environmental well-being is understanding your personal environment and the world around you. At Elmina, we work to minimise the impact on the environment while also creating an inspirational space full of natural beauty, from the forest reserve to tranquil lakes.

## INTELLECTUAL WELLNESS

Engaging in creative and stimulating mental activities to expand knowledge and skills is easy to do at Elmina. Whether finding a quiet place to read a book, or finding inspiration in our innovation park, Elmina will help you discover your full potential.


## FAMILY WELLNESS

We understand the crucial role that quality time with your family plays in everyone's lives and share the same strong family values. We understand that the family connection is the most important connection of all. From architectural design to on-site facilities, Elmina provides a wonderful setting for you to create and nurture your family.













## OCCUPATIONAL WELLNESS

Ensuring that you have a stable base from which to fulfill your vocation, and creating office and working space that addresses your needs, Elmina provides the ability to achieve a balance between work and leisure time.



# PHYSICAL WELLNESS

There are many ways to relax, and indulging in physical activities is one of the most enjoyable. At Elmina, keeping yourself in top condition is made easy through the combination of many exercise opportunities and healthy eating opportunities.



# EMOTIONAL WELLNESS

Emotional wellbeing implies the ability to have an optimistic approach to live, cope with stress in a healthy way and enjoy life. At Elmina, we don't only want to imply the ability but create the setting for all residents and visitors to achieve maximum happiness and peace of mind.




# SPIRITUAL WELLNESS

Appreciation of the spiritual helps provide purpose in our lives, leading one to strive for a state of harmony with oneself and others. Whatever your values and beliefs, Elmina creates the space you need.



J



# Welcome to **ARIZA**

Homes at Elmina are designed to fulfill elements of wellness while being aesthetically pleasing and welcoming for residents. They intuitively and naturally encourage interaction not only between the people who live in them but also encourage a more gratifying relationship with the environment around them.





# ARIZA

The distinction of being ELMINA's first homes.

Introducing Ariza, the first ever residences at Elmina. Designed to capture the essence of gratified and inspired living, these 20' x 88' double-storey link homes offer architectural nuances designed to encourage a healthier state of being with just the right balance between aesthetics and functionality, luxury and comfort, and the indoor and outdoor.


Infusing a modern take on time-proven tropical architectural features with environmental sensibility, interaction is translated into design as spacious open areas encourage a sense of togetherness within the homes while senses are both stimulated and calmed by the immediate connection with the outdoors.





As you step into Ariza you will feel a sense of comfortable openness with its high ceilings and full-length windows and doors, creating an inviting spaciousness bathed in the warmth of natural light. The open plan living, dining and dry kitchen areas are designed to naturally encourage family interaction especially with the kitchen being the centre of activity of the modern urban family.





Spaces are naturally connected in the Ariza homes. The master bedroom balcony brings the landscaped green spaces of the outdoors up close. While the large indoor family spaces are directly connected with the outdoors\*, maximising space while encouraging you to venture beyond the boundaries of your home.



<sup>\*</sup> Double frontage corner units



Placing equal emphasis between the outdoors and the indoor, lush landscaped spaces, parks and a lake create a perfect excuse to spend time outdoors together with the rest of the family. Brisk walks, jogs or the slower paced tai chi and yoga beckon. With safety and security embedded into the design and planning of the environment, you will feel more relaxed and present with your loved ones with less to worry about.

The Ariza double frontage homes are designed to stimulate your senses with an unobstructed channel spanning the length of the house, giving you a welcoming depth of space as you enter. Looking through, you have a most welcoming view of the park and lake beyond it—a constant invitation to connect with the environment and live a balanced life.



### TYPE B

DOUBLE FRONTAGE Inter unit
BUILT UP AREA From 2,333 sq ft



### **Design Features**

#### Welcoming indoor spaces

- Open plan design living, dining and dry kitchen areas add a sense of spaciousness naturally encouraging family interaction
- Open kitchen area is perfect as the activity centre of the modern urban family
- Spacious bedrooms add a sense of calm and relaxation
- Double volume ceiling together with large window and door openings encourages ventilation and natural lighting for a more comfortable indoors\*
- Open concept timber staircase brings an extra touch of class and style adding a sense of spaciousness to the open plan design\*\*

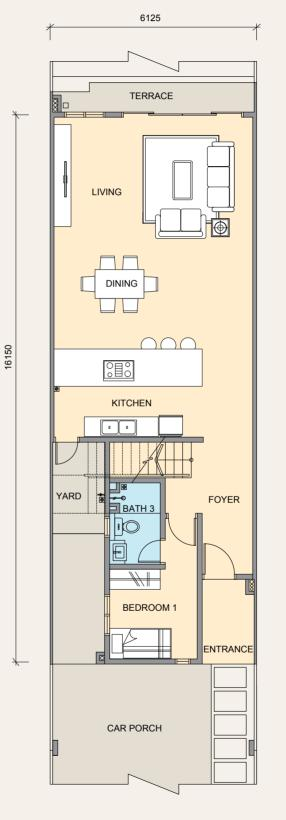
#### The inspiring outdoors

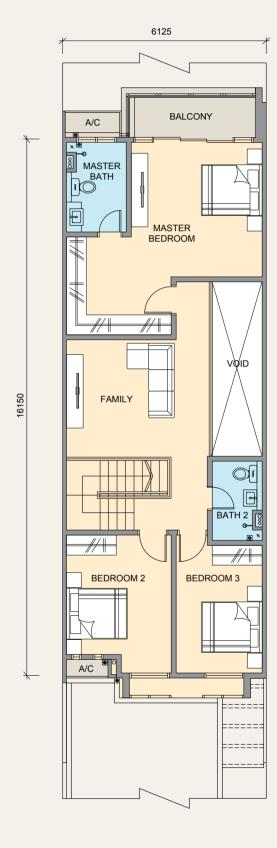
- The back garden is splendid as your private outdoor space while connecting you to the larger green open areas of the township\*
- The covered porch easily parks two cars for convenience and comfort
- The master bedroom balcony relaxes you with views of the lake and surrounding green spaces\*

### Gratifying peace of mind

- Alarm system for added security
- Single entry and exit point

This is how life should be.





GROUND FLOOR FIRST FLOOR

<sup>\*</sup>Types A,B & C (Double Frontage)

<sup>\*\*</sup>Types D,E & F

### **TYPE A**

DOUBLE FRONTAGE End unit BUILT UP AREA From 2,372 sq ft

GROUND FLOOR

### TYPE C

DOUBLE FRONTAGE Corner unit BUILT UP AREA

BALCONY

BEDROOM 3

From 2,413 sq ft



6125 TERRACE A/C MASTER LIVING MASTER BEDROOM DINING s s ■ BATH 3 FOYER <del>//||</del> BEDROOM 2 A/C CAR PORCH

> GROUND FLOOR FIRST FLOOR

22

FIRST FLOOR



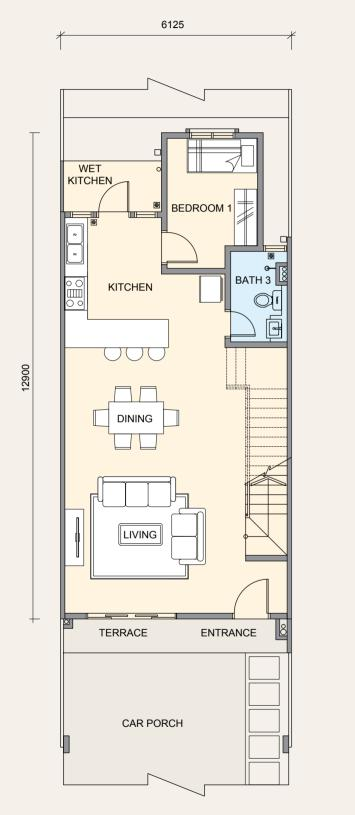
### TYPE E

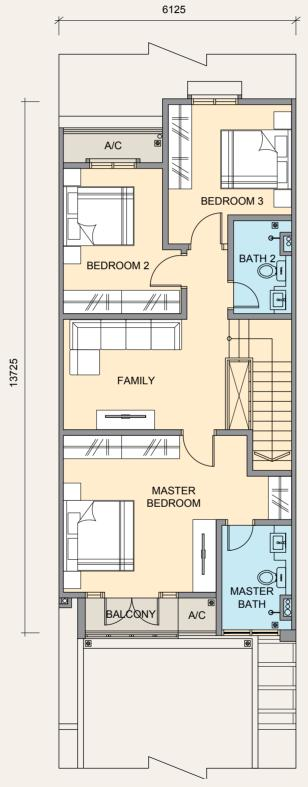
SINGLE FRONTAGE Inter unit BUILT UP AREA From 1,953 sq ft

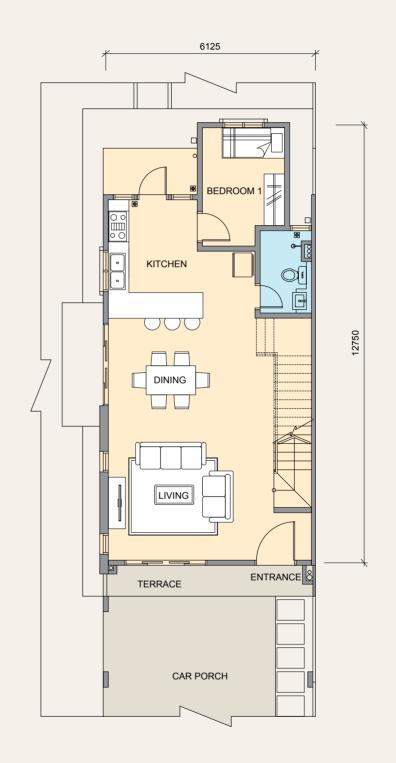
### TYPE D

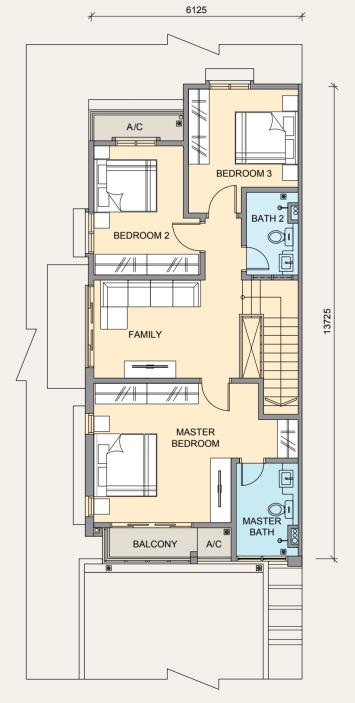
SINGLE FRONTAGE End unit BUILT UP AREA

From 2,000 sq ft





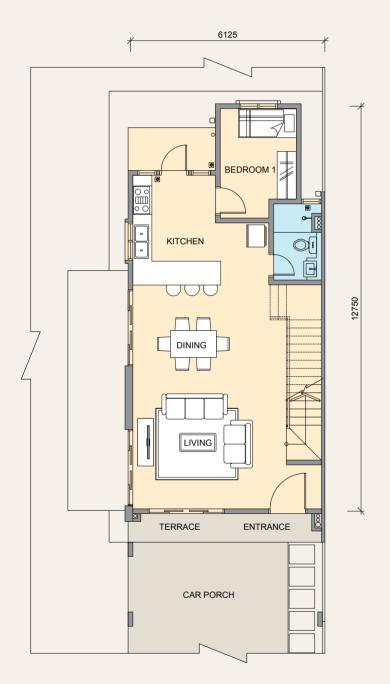


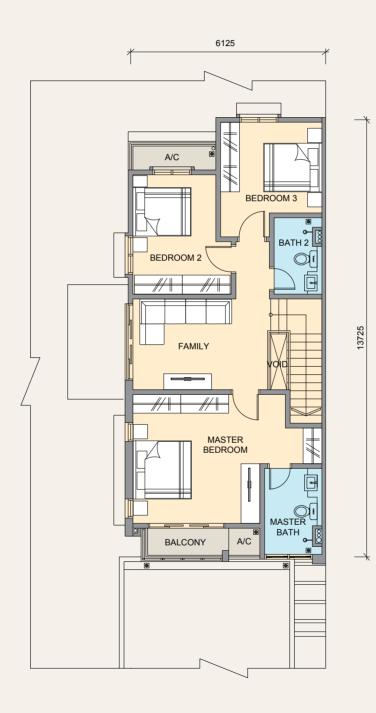


GROUND FLOOR FIRST FLOOR GROUND FLOOR FIRST FLOOR

### TYPE F

SINGLE FRONTAGE Corner unit
BUILT UP AREA From 2,044 sq ft





GROUND FLOOR FIRST FLOOR

28

## Specifications

Structure	Reinforced Concrete
Wall	Brick Wall
Roof Covering	Concrete Roof Tiles / RC Flat Roof
Roof Framing	Metal Trusses
Ceiling Finished	Plaster Ceiling/ Cement Board/Skim Coat
Window	Aluminium Framed Casement / Fixed / Top hung
Doors	Timber Flush / Aluminium Frame Sliding / Aluminium Louvers
Ironmongery	Locksets with Accessories
Wall Finishes	
Wet Kitchen	Porcelain Tiles up to ceiling height
Bathrooms	Porcelain Tiles up to ceiling height
Other	Plaster and Paint
Floor Finishes	
Entrance, Living, Dining & Bedroom 1	Porcelain Tiles
Entrance, Living, Dining & Bedroom 1 Kitchen, Bathrooms	Porcelain Tiles Porcelain Tiles
•	
Kitchen, Bathrooms	Porcelain Tiles
Kitchen, Bathrooms  Car Porch & Driveway	Porcelain Tiles Stamp Concrete
Kitchen, Bathrooms  Car Porch & Driveway  Terrace, Balcony	Porcelain Tiles Stamp Concrete Porcelain Tiles
Kitchen, Bathrooms  Car Porch & Driveway  Terrace, Balcony  Staircase	Porcelain Tiles Stamp Concrete Porcelain Tiles Laminated Timber Flooring
Kitchen, Bathrooms Car Porch & Driveway Terrace, Balcony Staircase Bedrooms, Family	Porcelain Tiles Stamp Concrete Porcelain Tiles Laminated Timber Flooring
Kitchen, Bathrooms Car Porch & Driveway Terrace, Balcony Staircase Bedrooms, Family Sanitary & Plumbing Fittings	Porcelain Tiles Stamp Concrete Porcelain Tiles Laminated Timber Flooring Laminated Timber Flooring

Electrical Installations	Double Frontage (End, Intermediate & Corner) Type A, B & C	Typical Frontage (End & Corner) Type D & F	Typical Frontage (Intermediate) Type E	
Light Point	28 Nos.	26 Nos.	25 Nos.	
13 Amp Power Points	21 Nos.	21 Nos.	21 Nos.	
15 Amp Power For Booster Pump	1 Nos.	1 Nos.	1 Nos.	
Celling fan point	5 Nos.	5 Nos.	5 Nos.	
Wall fan point	1 Nos.	1 Nos.	1 Nos.	
SMATV outlet point	3 Nos.	3 Nos.	3 Nos.	
Telephone outlet point	3 Nos.	3 Nos.	3 Nos.	
Door bell point	1 Nos.	1 Nos.	1 Nos.	
Air conditioning point	2 Nos.	2 Nos.	2 Nos.	
Auto gate point	1 Nos.	1 Nos.	1 Nos.	
Gate light	1 Nos.	1 Nos.	1 Nos.	
Water heater point	2 Nos.	2 Nos.	2 Nos.	
Alarm system	1 Nos.	1 Nos.	1 Nos.	
nternal Telephone Trunking and Cabling	Concealed			
encing	Low Brickwall / MS Fencing / Chain Link			


Post Box & Lightning Arrestor



29

Miscellaneous

## **ARIZA** Site Plan











# Developing Homes, Building Lifestyles

At Sime Darby Property, we do not merely build houses, we design homes that complement the way you live life. From the distinct townships where these homes are built to the exclusive features that come with each property, our homes are an extension of your personality and lifestyle. Ranging from bungalows with large open spaces to cosy serviced apartments perfect for two, you will find your ideal Sime Darby Property home that reflects who you are and what you aspire to in life.







### For enquiries, please call or visit us at:

Elmina Sales Gallery, Persiaran Metafasa, Seksyen U16, Denai Alam, 40160 Shah Alam, Selangor.

GPS Coordinates: 3.155482, 101.518198

Tel: 03-7839 3888 Fax: 03-7839 3889

Sales Gallery opens daily from 9.30 am-6.30 pm (including Public Holidays)

www.simedarbyproperty.com/Elmina

No of units: 117 | Type: 2 Storey Link House | Expected Date of Completion: May 2015 | Land: Free from Encumbrances | Tenure of Land: Freehold | Developer's License No. and Advertising & Sales Permit No.: 13017-1/05-2015/59 | Validity:11.5.2013-10.5.2015 | Appropriate Authority which Approves the Building Plans: Majlis Bandaraya Shah Alam | Reference No.: MBSA/BGN/BB/600-1(PS)/SEK.U16/0307-2012 | Developed by: Sime Darby Elmina Development Sdn Bhd. (283265-U), 10th Floor, Block G, No. 2 Jalan PJU 1A/7A, Ara Damansara, 47301 Petaling Jaya, Selangor | Selling Price: RM 599,888 (min) – RM1, 390,043.00 (max) | 7% Bumiputera Discount (Quota applies)

All illustrations are artist's impression only. The information contained herein is subject to change without notification as maybe required by the authorities or developer's architect. Whilst every care has been taken in providing these information, it cannot form part of an offer or contra







