Project by



Suntrack Development Sdn Bhd (200401026810 (665318-M))

Sales Enquiry +6011 2222 8000 +6011 2222 9000 sales@suntrack.com.my

но +603 8318 3188 +603 8318 3189

Project Website www.erat.my

Google Map



ERAT RESIDENCE SHOW GALLERY

No.1, Jalan Hang Nadim 35/45, Alam Impian, Seksyen 35, 40470 Shah Alam, Selangor.

OPEN FOR REGISTRATION

part of an offer or contract. All rendered images are artists' impression only. All measurements are approximate. While every reasonable care has been taken in preparing this brochure, the Developer cannot be held responsible for any inaccuracy. All the above items are subject to variations, modifications and substitutions as may be required by the Authorities or recommended by the Architects or Engineers.



Discover closeness at Alam Impian

The peak of communal living. Right at the heart of Alam Impian.

Just 60 units per acre.

П

Ensuring lots of space for togetherness, ERAT is a low density development with only 269 units sitting on top of 4.49 acres.

A perfect place for generations, and generations to come.

Youniversal Design makes this a multi-generational and multi-ability residence. Which means, easy accessibility for those in their golden years or anyone in a wheelchair, from bedroom to bathroom and all the way to common areas, facilities, features and more.

ERAT is built to last, and is spatially designed with useful features for ageing in place. This is a forever home, made practical for the long term.



bringing fabrics, a design element throughout ERAT.

The landscaped ground is a signature feature of a unified and fluid design, encouraging connectivity and relations between family, friends, community and nature. Intertwining and weaving layouts with art sculptures and features are composed into the development.

The 'linking and tightening' landscape design is coupled with an architectural concept of structured knots, both inspired by Songket patterns.



Songket, the art of materials and elements together, is used as



Thoughtfully made for the joys of communal living.

Activities:

- Activity Space
- Library
- Reading Room


Get-togethers:

- **Resident's Lounge**
- Communal Kitchen
- Sports H
- Surau
- BBQ and Picnic Area



Hobbies:

- Communal Garden
- Activity Room





Contentment in every way.

For the children.

- Wading pool
- Water splash pad
- Fenced playground
- Children's playroom

For fitness and relaxation.

- Gymnasium
- Swimming pool with sun-loungers, deck, poolside seating area and gazebo
- Sports hall
- 320m walking track around the condo block
- Open lawn and pocket garden

For safety and security.

- CCTV on perimeter fencing and all key areas
- Access card control
- 24-hour security







Youniversal Design,

is design reimagined for everyone.



What is Youniversal Design?

It is a thoughtful and useful design concept that ensures accessibility, safety and convenience for all ages, sizes and abilities throughout ERAT. Every detail is taken into consideration, from having ramps, to wider doorways and corridors, to fire safety, and more, because togetherness and happiness is key.

- Minimal floor drop with ramps at unit entrance, yard, and toilets for wheelchair access
- 900mm clear opening at designated doorways inside units for wheelchair access
- Spaces with wheelchair turning radius inside units and designated toilets
- · Lever type door locksets for easier operation
- · Large-gang electrical switches at 1,100mm height
- · Wider fire escape for stretcher access in one of the staircases
- Fire refuge area at every staircase
- Wheelchair accessible landscaped parks, walkways, and carpark
- · Wheelchair friendly panels, braille buttons and voice announcer in lifts
- · Signages with braille at key common areas
- Tac tiles on floor in key common corridors
- · Convenient access from residential building to the carpark, with some units located on the same floors as the carpark
- Wider carpark ramps (4000mm clear width)
- · Steps and handrails in pools for extra support
- Raised swimming pool for added safety
- Fenced playground

Design reimagined for the environment, too.



 Optimal north-south orientation for cooler interiors Rainwater harvesting tank for landscape watering Low VOC wall paint

· Dual flush toilets for lower water usage

• Centralized filter for main incoming water supply

Double-slab insulation for part of the rooftop

• Waste separation and recycling bins

Covered carparks

Extra green area

The uncommon common spaces.

A REAL PROPERTY AND ADDRESS OF



Where it comes together.

INSIDE RESIDENTIAL TOWER

- $(\mathbf{1})$ MANAGEMENT OFFICE PARCEL & MAILROOM 2 3 COMMUNAL KITCHEN G CHANGING ROOMS (5) ACTIVITY ROOM ACTIVITY SPACE 6 OKU TOILET (7) (8) RETAIL SPACE 9 M&E ROOM 10 STORE ROOM (\mathbf{n}) UTILITY ROOM 12 WORKERS' LOUNGE 13 TOILETS (14) CHILDREN'S PLAYROOM LIBRARY & READING ROOM (15) (16) RESIDENTS' LOUNGE MAIN LOBBY (17) 18 SERVICE LIFT LOBBY 19 SERVICE LIFT
- DASSENCED L
- PASSENGER LIFT



OUTSIDE RESIDENTIAL TOWER

1	OUTDOOR COURT
2	COMMUNAL GARDEN
3	GUARDHOUSE
4	PEDESTRIAN ACCESS
5	FENCED PLAYGROUND
6	GAZEBO
7	ROUNDABOUT
8	DROP-OFF AREA
9	LOADING BAY
10	MULTI-STOREY CARPARK BUILDING
Ĩ	SURAU
12	GYMNASIUM
13	SWIMMING POOL
14	WADING POOL & WATER SPLASH PAD
15	PICNIC & BBQ AREA
16	SPORTS HALL
17	UTILITY ROOM
18	TNB SUB-STATION
19	REFUSE CHAMBER
20	FIRE ENGINE ACCESS



The friendliest accessibility. Because, it's always about closeness.

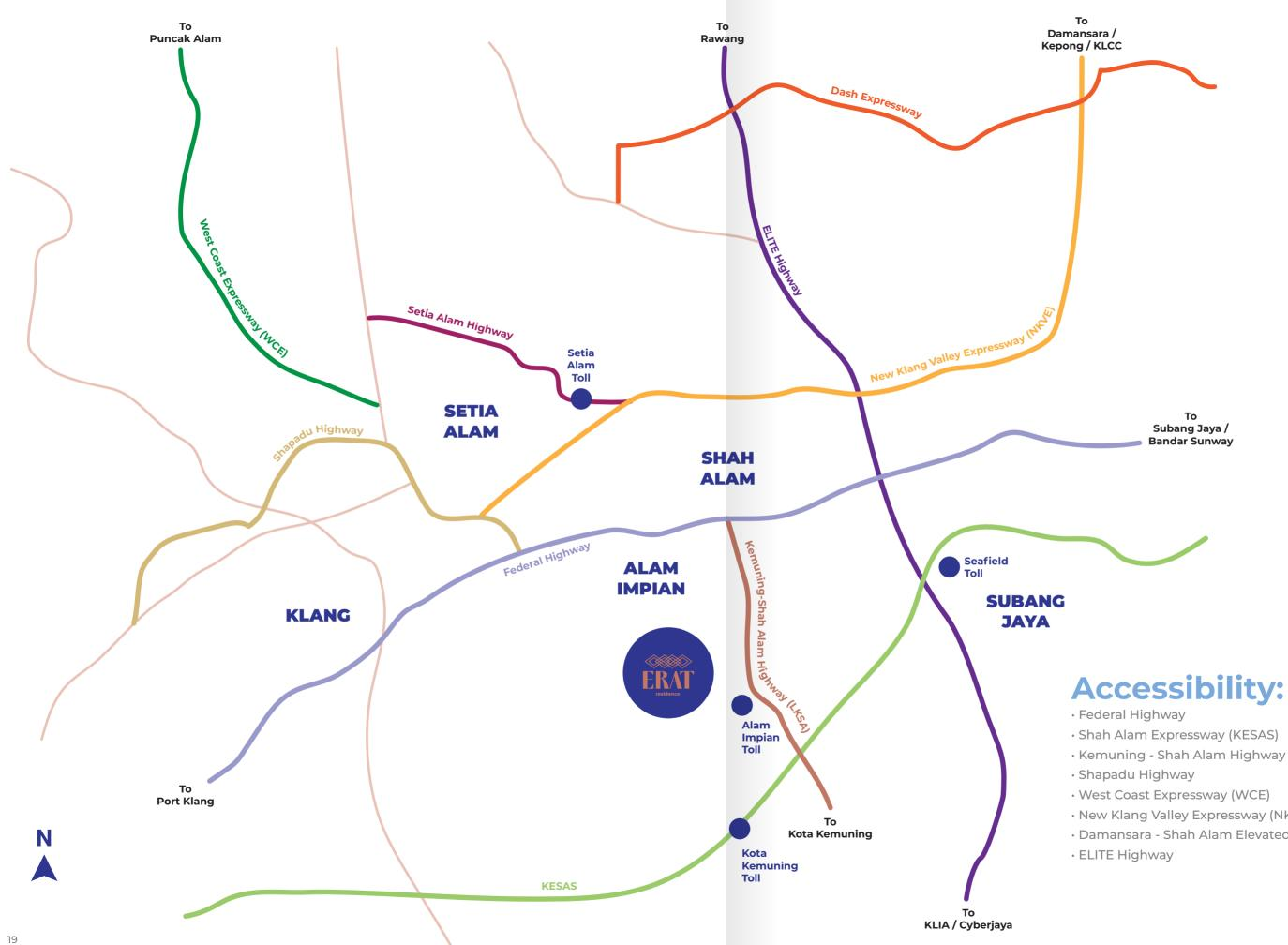
Additionally, leisure and family time can be enjoyed

BUKIT KEMUNING

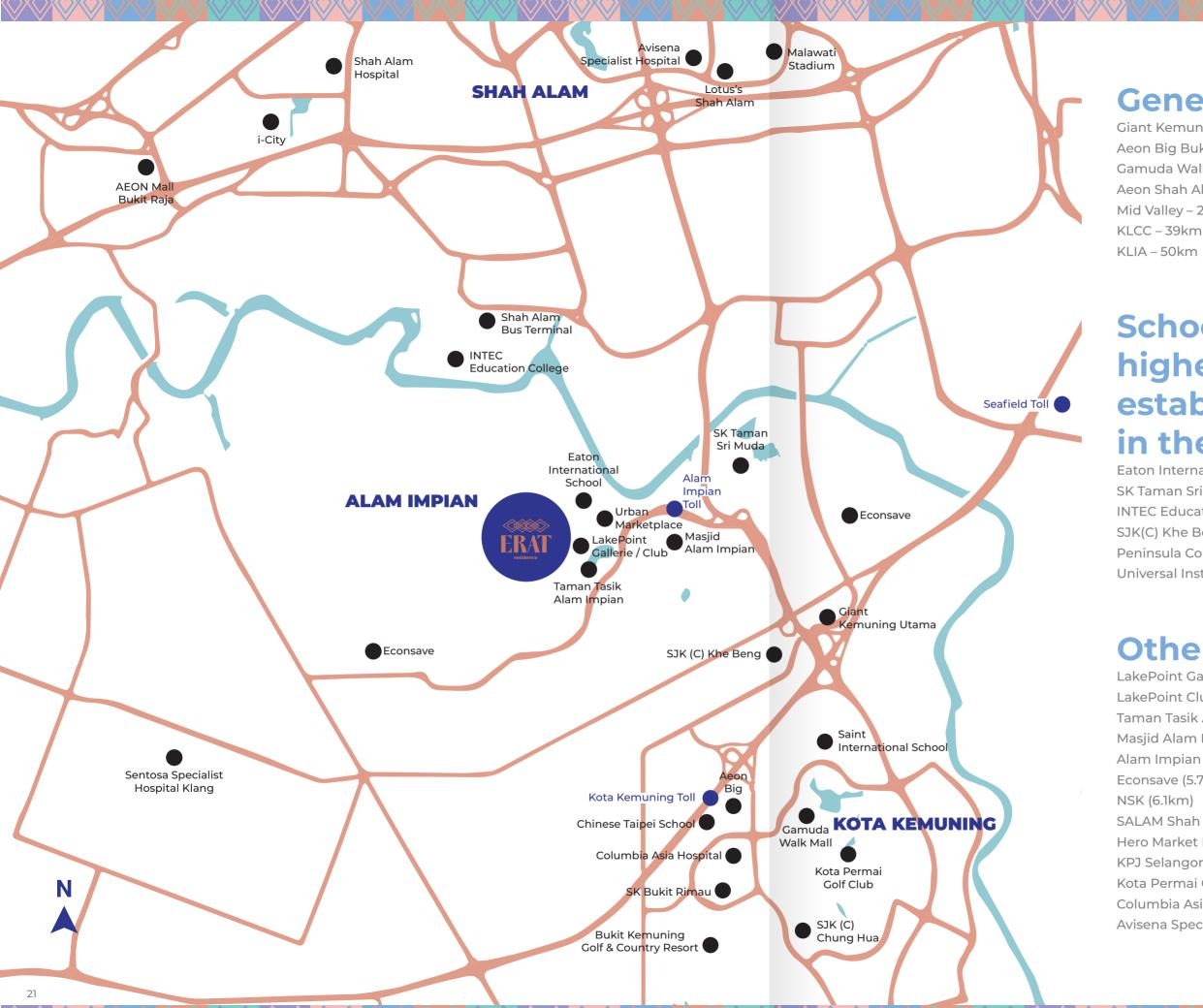
COLUMBIA ASIA BUKIT RIMAU







 Shah Alam Expressway (KESAS) • Kemuning - Shah Alam Highway (LKSA) • New Klang Valley Expressway (NKVE) • Damansara - Shah Alam Elevated Expressway (DASH)



General distances:

Giant Kemuning – 6.2km Aeon Big Bukit Rimau – 8.3km Gamuda Walk Mall – 8.5km Aeon Shah Alam – 13.1km Mid Valley – 27km

Schools and higher education establishments in the vicinity:

- Eaton International School (next door)
- SK Taman Sri Muda 6.9km
- INTEC Education College 8.4km
- SJK(C) Khe Beng 8.9km
- Peninsula College Malaysia 10km
- Universal Institute of Professional Management 14.2km

Other amenities:

- LakePoint Gallerie (400m) LakePoint Club (400m)
- Taman Tasik Alam Impian (550m)
- Masjid Alam Impian (1.8km)
- Alam Impian LKSA Toll Plaza (3km)
- Econsave (5.7km)
- SALAM Shah Alam Specialist Hospital (6.6km)
- Hero Market Kota Kemuning (7.5km)
- KPJ Selangor Specialist Hospital (7.9km)
- Kota Permai Golf & Country Club (9km)
- Columbia Asia Bukit Rimau (9.3km)
- Avisena Specialist Hospital (9.4km)



The outside brings happiness inside.

Taman Tasik Alam Impian is just a walk away, for an entire day of outdoor entertainment and relaxation.

Plans that make families happy.



TYPE A 1,098 sq. ft.





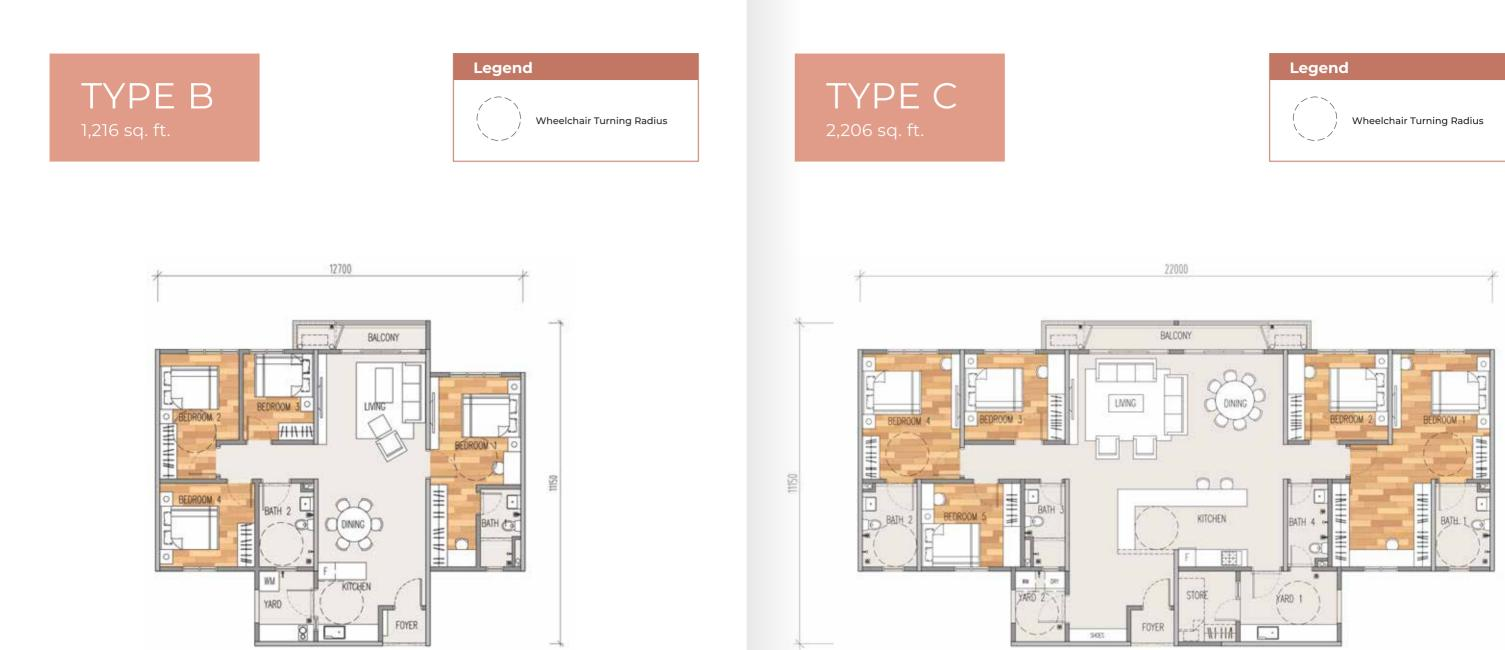
Dining & Living Room

Legend



Wheelchair Turning Radius

Master Bedroom





Master Bedroom



FLOOR PLAN



A Community of High Standards.

5 Fire Refuge



Type B

29

2 Stretcher and Service Lift

3 Service Lift Lobby

ERAT's construction is quality assured with QLASSIC assessment. This is to ensure our project maintains the highest level of professionalism and integrity always.

SPECIFICATIONS

	MATERIAL/FIN	ISHING		
STRUCTURE	Reinforced Concrete	Reinforced Concrete Shear Wall		
WALL	Reinforced Concrete	Reinforced Concrete Shear Wall And/Or Masonry Wall		
ROOF COVERING	Reinforced Concrete	forced Concrete Flat Roof		
ROOF FRAMING	Reinforced Concrete			
CEILING				
Bathroom / Yard	Plaster Ceiling			
Others	Skim Coat and Paint / Plaster Ceiling			
WINDOWS	Powder Coated Aluminium Frame Window			
DOORS				
Main Entrance	Fire-Entrance Door			
Bedrooms / Bathrooms / Yard	Timber Flush Door	Timber Flush Door		
Balcony	Powder Coated Aluminium Frame Glass Sliding Do		Sliding Door	
Air Conditioner Ledge	Metal Grille Door			
IRONMONGERY	Standard Ironmong	Standard Ironmongery		
WALL FINISHES				
All Bathrooms	Porcelain Tiles up to	Porcelain Tiles up to ceiling height		
Other Areas	Skim Coat / Plaster	Skim Coat / Plaster		
FLOOR FINISHES				
Living / Dining / Kitchen	Porcelain Tiles	Porcelain Tiles		
		Laminated Timber Flooring		
Bedrooms	Laminated Timber F	looring		
Bedrooms Bathrooms, Balcony and Yard	Laminated Timber F Porcelain Tiles	Flooring		
		Flooring		
		Flooring TYPE B	TYPE C	
	Porcelain Tiles	-	TYPE C	
Bathrooms, Balcony and Yard	Porcelain Tiles	-	TYPE C	
Bathrooms, Balcony and Yard SANITARY AND PLUMBING FITTINGS	Porcelain Tiles TYPE A	TYPE B		
Bathrooms, Balcony and Yard SANITARY AND PLUMBING FITTINGS Water Closet and Hand Bidet	Porcelain Tiles TYPE A 2	TYPE B	4	
Bathrooms, Balcony and Yard SANITARY AND PLUMBING FITTINGS Water Closet and Hand Bidet Wash Basin and Tap	Porcelain Tiles TYPE A 2 2 2	ТҮРЕ В 2 2	4	
Bathrooms, Balcony and Yard SANITARY AND PLUMBING FITTINGS Water Closet and Hand Bidet Wash Basin and Tap Instant Water Heater and Shower Head	Porcelain Tiles TYPE A 2 2 2 2 2 2	TYPE B 2 2 2 2	4 4 4	
Bathrooms, Balcony and Yard SANITARY AND PLUMBING FITTINGS Water Closet and Hand Bidet Wash Basin and Tap Instant Water Heater and Shower Head Kitchen Sink and Tap	Porcelain Tiles TYPE A 2 2 2 2 2 1 1	2 2 2 2 1	4 4 4 2	
Bathrooms, Balcony and Yard SANITARY AND PLUMBING FITTINGS Water Closet and Hand Bidet Wash Basin and Tap Instant Water Heater and Shower Head Kitchen Sink and Tap Washing Machine Tap	Porcelain Tiles TYPE A 2 2 2 2 2 1 1	2 2 2 2 1	4 4 4 2	
Bathrooms, Balcony and Yard SANITARY AND PLUMBING FITTINGS Water Closet and Hand Bidet Wash Basin and Tap Instant Water Heater and Shower Head Kitchen Sink and Tap Washing Machine Tap ELECTRICAL INSTALLATION	Porcelain Tiles TYPE A 2 2 1 1	TYPE B 2 2 2 2 1 1 1	4 4 4 2 2	
Bathrooms, Balcony and Yard SANITARY AND PLUMBING FITTINGS Water Closet and Hand Bidet Wash Basin and Tap Instant Water Heater and Shower Head Kitchen Sink and Tap Washing Machine Tap ELECTRICAL INSTALLATION Lighting Point	Porcelain Tiles TYPE A 2 2 2 1 1 17	TYPE B 2 2 2 1 1 1 20	4 4 4 2 2 2 35	
Bathrooms, Balcony and Yard SANITARY AND PLUMBING FITTINGS Water Closet and Hand Bidet Wash Basin and Tap Instant Water Heater and Shower Head Kitchen Sink and Tap Washing Machine Tap ELECTRICAL INSTALLATION Lighting Point 13A Switch Socket Outlet	Porcelain Tiles Porcelain Tiles TYPE A 2 2 2 1 1 17 18	TYPE B 2 2 2 1 1 1 20 21	4 4 2 2 2 35 34	
Bathrooms, Balcony and Yard SANITARY AND PLUMBING FITTINGS Water Closet and Hand Bidet Wash Basin and Tap Instant Water Heater and Shower Head Kitchen Sink and Tap Washing Machine Tap ELECTRICAL INSTALLATION Lighting Point 13A Switch Socket Outlet Ceiling Fan Point	Porcelain Tiles Porcelain Tiles TYPE A 2 2 2 1 1 1 17 18 5	TYPE B 2 2 2 2 1 1 1 20 21 6	4 4 2 2 2 35 34 9	
Bathrooms, Balcony and Yard SANITARY AND PLUMBING FITTINGS Water Closet and Hand Bidet Wash Basin and Tap Instant Water Heater and Shower Head Kitchen Sink and Tap Uashing Machine Tap ELECTRICAL INSTALLATION Lighting Point I3A Switch Socket Outlet Ceiling Fan Point Air-Conditioner Point	Porcelain Tiles TYPE A 2 2 2 1 1 11 1 5 4	TYPE B 2 2 2 1 1 1 20 21 6 5	4 4 2 2 2 35 34 9 8	
Bathrooms, Balcony and Yard SANITARY AND PLUMBING FITTINGS Water Closet and Hand Bidet Wash Basin and Tap Instant Water Heater and Shower Head Kitchen Sink and Tap Washing Machine Tap ELECTRICAL INSTALLATION Lighting Point 13A Switch Socket Outlet Ceiling Fan Point Air-Conditioner Point Instant Water Heater Point	Porcelain Tiles Porcelain Tiles TYPE A 2 2 2 2 1 17 18 5 4 2	TYPE B 2 2 2 2 1 1 1 20 21 6 5 5 2	4 4 2 2 2 35 34 9 8 8 4	
Bathrooms, Balcony and Yard SANITARY AND PLUMBING FITTINGS Water Closet and Hand Bidet Wash Basin and Tap Instant Water Heater and Shower Head Kitchen Sink and Tap Washing Machine Tap ELECTRICAL INSTALLATION Lighting Point 13A Switch Socket Outlet Ceiling Fan Point Air-Conditioner Point Instant Water Heater Point HD-STV Socket Outlet	Porcelain Tiles Porcelain Tiles TYPE A 2 2 2 2 1 1 17 18 5 4 2 1	TYPE B 2 2 2 2 1 1 1 20 21 6 5 5 2 2 1	4 4 2 2 35 34 9 8 8 4 2	
Bathrooms, Balcony and Yard GANITARY AND PLUMBING FITTINGS Water Closet and Hand Bidet Wash Basin and Tap Instant Water Heater and Shower Head Instant Water Heater and Shower Head Kitchen Sink and Tap ELECTRICAL INSTALLATION Lighting Point I3A Switch Socket Outlet Ceiling Fan Point Air-Conditioner Point Instant Water Heater Point HD-STV Socket Outlet Fibre-Wall Socket	Porcelain Tiles Porcelain Tiles TYPE A 2 2 2 1 11 17 18 5 4 2 117 18 5 4 2 1 18 5 4 1 1 1	TYPE B 2 2 2 2 1 1 1 1 20 21 6 5 5 2 1 1 1 1	4 4 2 2 2 35 34 9 8 8 4 4 2 1	

Ν


Another meaningful development by Suntrack.

Suntrack Development Sdn Bhd is a multiple award-winning developer with an excellent track record in the development of residential and commercial properties since 2002.

Guided by our purpose, "We Build Meaningful Spaces for All", we take pride in being socially and environmentally-conscious. We design and build properties with an innovative and inclusive approach to enable accessibility for all ages, and abilities. Since 2018, Suntrack has been developing homes suitable for multi-generational living and aging-in-place, with a focus on Universal Design and Multi-Ability, multi-Generational, Inclusive Communities (MAGIC - a term coined by American gerontologist, Dr. Bill Thomas).



GOLD AWARD - INCLUSIVE DESIGN TUAI BARAT RESIDENCE @ SETIA ALAM ERAT Residence @ Alam Impian is one of the first projects by Suntrack that fully incorporates universal design in its architecture. Moving forward, we plan to build more properties that are inclusive, safe and accessible for everyone, so that no one is left behind.









AWARD 2019 KANVAS CYBERJAYA

Our 'extended' family in this effort.

T&T Architect was founded upon the principles of consistent innovation and commitment to quality, with works featured in numerous publications like Architect Malaysia (AM), Star Paper, The Edge, Haven, In Design, Creative Home, China Press, Red Tomato and Impiana. Their designed homes have appeared in movies and featured in Astro. T&T Architect has received The Edge Dream Home Award, PAM Award, iProperty Best Landed Property Award, 30 Under 40 Emerging Malaysian Architect and BCI Asia Top Ten Architect Award.



architect

An Associate Professor at University of Malaya since 1997, Dr. Naziaty has taught a myriad of courses including design theory and universal design. She has since obtained a doctoral degree from the University of Salford and has been a disability advocate in Malaysia since 1998. In addition to being the Co-chairperson for Harapan OKU Law Reform Group and a National Council Member for the 'Persons With Disability Act 2008', she has been an expert reference in Accessibility and Universal Design for UNESCAP since 2014.

AMBIEUU LANDSCAPE

Ambieuu Landscape Sdn Bhd is an upcoming fresh landscape firm based in Kuala Lumpur specializing in the designs of new landscape projects. It is currently headed by two senior corporate members of the Institute of Landscape Architects Malaysia (ILAM), with experience in Commercial, Residential, Resort and Master Planning projects. The company's roots to bearing brilliant results are in its strong team, vast site experience and versatility.

MOMENTUM





GDSS SYSTEMS SDN BHD has been a security consultant to corporate and governmental clients since 2003. GDSS's projects include MK Land, Mah Sing Group, Desa Park City and Uda Holdings Bhd, where GDSS was responsible for the design of the Sungai Buloh prison and Tapah prison.

Momentum Studio, a young and humble interior design firm. Born out of the desire to provide personalized, intimate and quality works for our clients, our approach to interior design is to be flexible, adaptable and open-minded to new design styles and ideas, with no influence of our preferred style. We strive to marry strong design fundamentals with our customer's needs. That's why, we believe that our journey through design discovery should always start